

Cambridge International Examinations

International AS & A Level	Cambridge International Advance	ed Subsidiary and Advanced Le	evel
CANDIDATE NAME			
CENTRE NUMBER		CANDIDATE NUMBER	
PHYSICS			9702/21
Paper 2 AS Structured Questions		Oc	tober/November 2015
			1 hour
Candidates ar	nswer on the Question Paper.		
No Additional	Materials are required.		
-			

READ THESE INSTRUCTIONS FIRST

Write your Centre number, candidate number and name on all the work you hand in.

Write in dark blue or black pen.

You may use an HB pencil for any diagrams or graphs.

Do not use staples, paper clips, glue or correction fluid.

DO NOT WRITE IN ANY BARCODES.

Answer all questions.

Electronic calculators may be used.

You may lose marks if you do not show your working or if you do not use appropriate units.

At the end of the examination, fasten all your work securely together.

The number of marks is given in brackets [] at the end of each question or part question.

This document consists of 15 printed pages and 1 blank page.



Data

speed of light in free space,	$c = 3.00 \times 10^8 \mathrm{ms^{-1}}$
permeability of free space,	$\mu_0 = 4\pi \times 10^{-7} \mathrm{Hm^{-1}}$
permittivity of free space,	$\varepsilon_0 = 8.85 \times 10^{-12} \mathrm{F} \mathrm{m}^{-1}$
	$(\frac{1}{4\pi\varepsilon_0} = 8.99 \times 10^9 \mathrm{mF^{-1}})$
elementary charge,	$e = 1.60 \times 10^{-19} \mathrm{C}$
the Planck constant,	$h = 6.63 \times 10^{-34} \mathrm{Js}$
unified atomic mass constant,	$u = 1.66 \times 10^{-27} \text{ kg}$
rest mass of electron,	$m_{\rm e} = 9.11 \times 10^{-31} \rm kg$
rest mass of proton,	$m_{\rm p} = 1.67 \times 10^{-27} \rm kg$
molar gas constant,	$R = 8.31 \text{ JK}^{-1} \text{ mol}^{-1}$
the Avogadro constant,	$N_{\rm A} = 6.02 \times 10^{23} \rm mol^{-1}$
the Boltzmann constant,	$k = 1.38 \times 10^{-23} \text{J K}^{-1}$
gravitational constant,	$G = 6.67 \times 10^{-11} \mathrm{N}\mathrm{m}^2\mathrm{kg}^{-2}$
acceleration of free fall,	$g = 9.81 \text{ m s}^{-2}$

Formulae

uniformly accelerated motion,	$s = ut + \frac{1}{2}at^2$ $v^2 = u^2 + 2as$
work done on/by a gas,	$W = \rho \Delta V$
gravitational potential,	$\phi = -\frac{Gm}{r}$
hydrostatic pressure,	$p = \rho g h$
pressure of an ideal gas,	$p = \frac{1}{3} \frac{Nm}{V} < c^2 >$
simple harmonic motion,	$a = -\omega^2 x$
velocity of particle in s.h.m.,	$v = v_0 \cos \omega t$ $v = \pm \omega \sqrt{(x_0^2 - x^2)}$
electric potential,	$V = \frac{Q}{4\pi\varepsilon_0 r}$
capacitors in series,	$1/C = 1/C_1 + 1/C_2 + \dots$
capacitors in parallel,	$C = C_1 + C_2 + \dots$
energy of charged capacitor,	$W = \frac{1}{2}QV$
resistors in series,	$R = R_1 + R_2 + \dots$
resistors in parallel,	$1/R = 1/R_1 + 1/R_2 + \dots$
alternating current/voltage,	$x = x_0 \sin \omega t$
radioactive decay,	$x = x_0 \exp(-\lambda t)$

 $\lambda = \frac{0.693}{t_{\frac{1}{2}}}$

decay constant,

Answer all the questions in the spaces provided.

1 (a) State two SI base quantities other than mass, length and time.

1	
>	
	[2]

(b) A beam is clamped at one end and an object X is attached to the other end of the beam, as shown in Fig. 1.1.

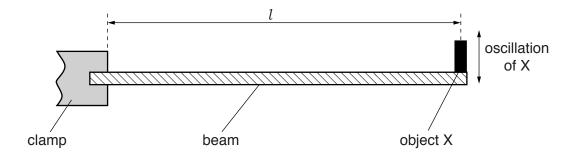


Fig. 1.1

The object X is made to oscillate vertically.

The time period *T* of the oscillations is given by

$$T=K\sqrt{\frac{Ml^3}{E}}$$

where M is the mass of X,

l is the length between the clamp and X,

E is the Young modulus of the material of the beam

and K is a constant.

(i) 1. Show that the SI base units of the Young modulus are $kg m^{-1} s^{-2}$.

[1]

2	Determine	م مالا	CT book	:+-	~ t	1/
'	I letermine	tna	SINASA	linite	Λt	ĸ

SI	base	units	of K	 [2]
21	Dase I	uniis	OI N	 12

(ii) Data in SI units for the oscillations of X are shown in Fig. 1.2.

quantity	value	uncertainty
Т	0.45	± 2.0%
l	0.892	± 0.2%
М	0.2068	± 0.1%
K	1.48 × 10 ⁵	± 1.5%

Fig. 1.2

Calculate E and its actual uncertainty.

$$E = \dots \pm m + kg m^{-1} s^{-2} [4]$$

BLANK PAGE

2 The signal from a microwave detector is recorded on a cathode-ray oscilloscope (c.r.o.), as shown in Fig. 2.1.

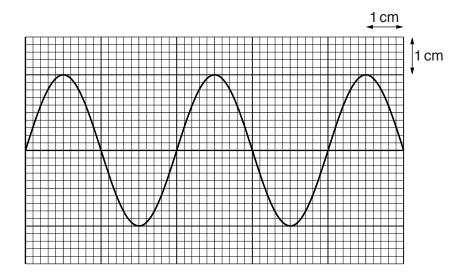


Fig. 2.1

The time-base setting on the c.r.o. is 50 ps cm⁻¹.

(a) Using Fig. 2.1, determine the wavelength of the microwaves.

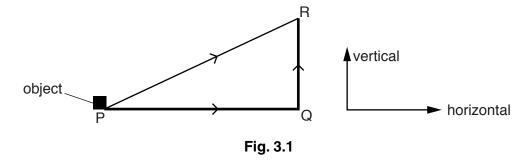
wavelength = m [4]

(b) The signal from a radio wave detector is recorded on the same c.r.o. The wavelength of the radio waves is 1.5×10^3 m.

Determine the time-base setting required to display the same number of oscillations on the c.r.o. as shown in Fig. 2.1.

time-base setting = unit...... [2]

3 (a) An object is moved from point P to point R either by a direct path or by the path P to Q to R, as shown in Fig. 3.1.



P and Q are on the same horizontal level. R is vertically above Q.

explain whether the work done moving the object against the gravitational field is the same or different along paths PR and PQR.
[2]
L -

(b) A ball is thrown with an initial velocity V at an angle θ to the horizontal, as shown in Fig. 3.2.

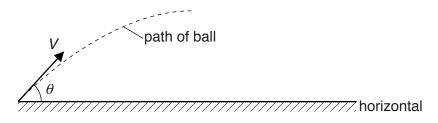


Fig. 3.2 (not to scale)

The variation with time *t* of the height *h* of the ball is shown in Fig. 3.3.

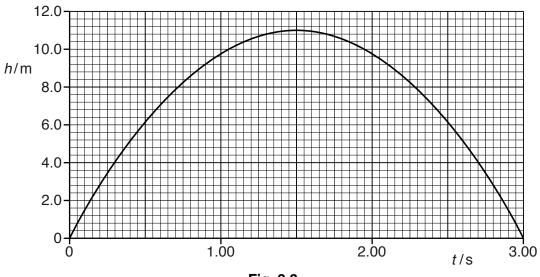
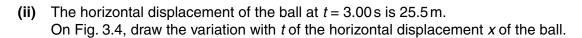


Fig. 3.3

Air resistance is negligible.

(i)	Use the time to reach maximum height to determine the vertical component V_{v} of the velocity of the ball for time $t=0$.

$$V_{\rm v} = \text{ms}^{-1} [2]$$



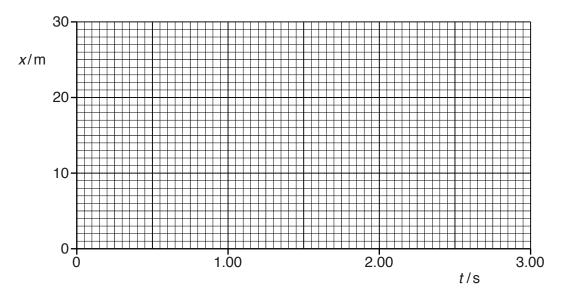


Fig. 3.4

[1]

(iii) For the ball at maximum height, calculate the ratio

potential energy of the ball kinetic energy of the ball

ratio =	 [3
1a110 =	 ĮO

(iv)	In practice, air resistance is not negligible. State and explain the effect of air resistance on the time taken for the ball to reach maximum height.			
		••••		
		lΟ.		

© UCLES 2015 9702/21/O/N/15 **[Turn over**

4 Fig. 4.1 shows a metal cylinder of height 4.5 cm and base area 24 cm².

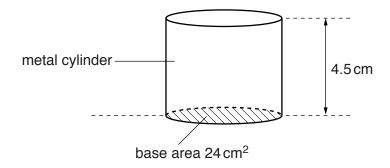


Fig. 4.1

The density of the metal is $7900 \, \text{kg} \, \text{m}^{-3}$.

(a) Show that the mass of the cylinder is 0.85 kg.

(b) The cylinder is placed on a plank, as shown in Fig. 4.2.

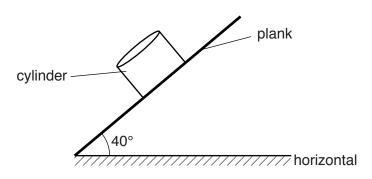


Fig. 4.2

The plank is at an angle of 40° to the horizontal.

[2]

	Calculate the pressure on the plank due to the cylinder.	
	pressure = Pa [3	3]
(c)	The cylinder then slides down the plank with a constant acceleration of $3.8\mathrm{ms^{-2}}$. A constant frictional force f acts on the cylinder.	
	Calculate the frictional force f.	
	f = N [3	3]

	progressive wave transfers energy. A stationary wave does not transfer energy. State tw er differences between progressive waves and stationary waves.				
1					
2					
The	tationary wave is formed on a stretched string between two fixed points A and B. e variation of the displacement y of particles of the string with distance x along the strin the wave at time $t=0$ is shown on Fig. 5.1.				
<i>y</i> /mn	position of particles at $t = 0$				
T L.	Fig. 5.1				
	e wave has a period of 20 ms and a wavelength of 1.2 m. The maximum amplitude of the ticles of the string is 5.0 mm.				
(i)	On Fig. 5.1, draw a line to represent the position of the string at $t = 5.0 \text{ms}$.				
(ii)	State the phase difference between the particles of the string at $x = 0.40$ m and at $x = 0.80$ m.				
	phase difference = unit [1				
(iii)	State and explain the change in the kinetic energy of a particle at an antinode betwee $t=0$ and $t=5.0\mathrm{ms}$. A numerical value is not required.				
	ļr.				

9702/21/O/N/15

© UCLES 2015

6	(a)	Define electromotive force (e.m.f.) for a battery.
		[1]

(b) A battery of e.m.f. 6.0 V and internal resistance 0.50Ω is connected in series with two resistors X and Y, as shown in Fig. 6.1.

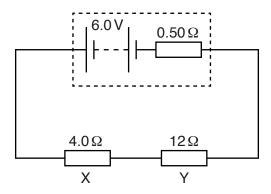


Fig. 6.1

The resistance of X is 4.0Ω and the resistance of Y is 12Ω .

Calculate

(i) the current in the circuit,

current = A [2]

(ii) the terminal potential difference (p.d.) across the battery.

p.d. =V [1]

(c) A resistor Z is now connected in parallel with resistor Y in the circuit in (b). The new arrangement is shown in Fig. 6.2.

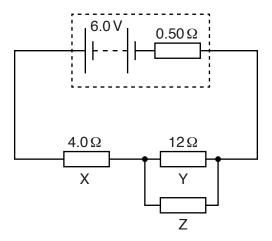


Fig. 6.2

Resistor Y is made from a wire of length l and diameter d. Resistor Z is a wire made from the same material as Y. The length of the wire for Z is l/2 and the diameter is d/2.

(i) Calculate the resistance *R* of the combination of resistors Y and Z.

	n = Ω [3]				
(ii) State and explain the effect on the terminal p.d. across the battery.					
	A numerical value is not required.				

(d) For the circuits given in (b) and (c), show that the ratio

power developed in the external circuit in Fig. 6.1 power developed in the external circuit in Fig. 6.2

is approximately 0.8.

[3]

7 Two parallel, vertical metal plates in a vacuum are connected to a power supply and a switch, as shown in Fig. 7.1.

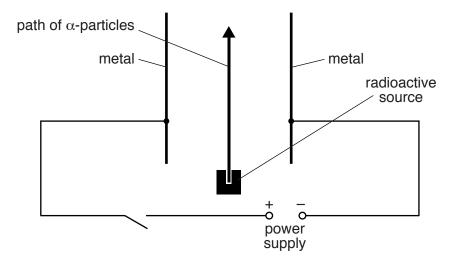


Fig. 7.1

A radioactive source emitting α -particles is placed below the plates. The path of the α -particles is shown on Fig. 7.1. The switch is closed producing a potential difference (p.d.) across the plates. This gives rise to a uniform electric field between the plates.

The separation of the plates is 12 mm.

(i)	On Fig. 7.1, draw the path of the α -particles.	[1]
(ii)	Explain why the metal plates are placed in a vacuum.	
		. [1]

(a)

(iii) Calculate the p.d. required to produce an electric field of 140 MV m⁻¹.

MV [2		p.d. =		
rties o	urce. By reference to the proferences in the deflection obse	replaced by a β-particle s		(b)
			1	
			2	
			3	
[3]				
	number Z and the nucleon nu or a β -particle is emitted.	bw the changes in the protonei when either an α -particle	. •	(c)
	change in A	change in Z	emitted particle	
			α-particle	

Permission to reproduce items where third-party owned material protected by copyright is included has been sought and cleared where possible. Every reasonable effort has been made by the publisher (UCLES) to trace copyright holders, but if any items requiring clearance have unwittingly been included, the publisher will be pleased to make amends at the earliest possible opportunity.

To avoid the issue of disclosure of answer-related information to candidates, all copyright acknowledgements are reproduced online in the Cambridge International Examinations Copyright Acknowledgements Booklet. This is produced for each series of examinations and is freely available to download at www.cie.org.uk after the live examination series.

Cambridge International Examinations is part of the Cambridge Assessment Group. Cambridge Assessment is the brand name of University of Cambridge Local Examinations Syndicate (UCLES), which is itself a department of the University of Cambridge.